



Art.-Nr: XPMU013SC Safety luminaire Single Battery Universal, SelfControl (SC), 3 h, , IP66, Aluminum die-cast, Polycarbonate, Housing color



Polycarbonate cylinder safety luminaire with explosion protection for gas and dust Ex zones.

Prepared for two cable entries for feed-through wiring. By attaching a pictogram, can also be used as an emergency exit sign luminaire.

By means of mounting adapter for wall/ceiling mounting or suspension by means of eye bolt.

Labelling according to 2014/34/EC (ATEX)

Zone 1 / zone 21 gas and dust

- Ex d IIB T6 Gb / Ex d IIB T6 Gb
- Ex t IIIC T85°C Db

Manufactured in accordance with

- -EN 60079-0:2018, EN 60079-1:2014, EN 60079-31:2014
- -Certified by INERIS 20ATEX0005X

Automatic monitoring of safety luminaire with SelfControl.



More information www.rp-group.com/en/item/XPMU013SC



TECHNICAL DATA

| Luminaire type | Safety luminaire |
|------------------------|----------------------------------|
| Mounting | Universal |
| Pictograph | No |
| Illuminant | LED |
| Housing material | Aluminum die-cast, Polycarbonate |
| Protection type (IP) | IP66 |
| Impact resistance (IK) | 5 |
| Certification | WEEE, CE |
| Insulation class | 1 |
| Supply | Single Battery |
| Monitoring | SelfControl (SC) |
| Bridging time | 3 h |



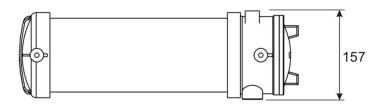


| Battery | 6 V 4Ah Ah/ |
|--------------------------|-------------------------------------|
| Operating mode | Standby circuit / permanent circuit |
| Input voltageAC | 230 V |
| Input frequency | 50 / 60 Hz |
| Power max. | 40 W |
| Power DS | 40 W |
| Power BS | 3 W |
| Ambient temperature DS | 0 °C - 40 °C |
| Ambient temperature BS | 0 °C - 40 °C |
| Depth | 750 mm |
| Width | 157 mm |
| Height | 197 mm |
| Weight | 5.5 |
| Weight incl. packaging | 6.4 |
| Connection cross-section | 2.5 mm² |
| Switching input | No |
| Emergency light blocking | Yes |
| Battery connection | Clip |
| Dimming function | No |
| Luminous flux mains | 4600 lm |
| Luminous flux emergency | 750 lm |
| Customs tariff number | 94051190 |
| EAN | 4260659564605 |

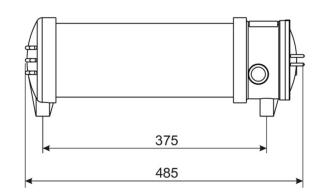


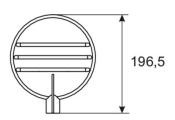


TECHNICAL DRAWING









ACCESSORY LIST

X-K0001 -

X-MB001 -

X-KE001 -

X4N -

As of: 23.08.2024 - Subject to technical changes and errors.