



## Art.-Nr: WHXD519CC **Exit sign Centralised power supply systems** Ceiling, CoreCompact 24 (CC), CPS, 30 m, IP65, Plastic, white

Modern emergency exit sign cube luminaire for identifying escape and emergency routes with easy-to-mount bayonet catch. It can be mounted straight onto the ceiling or suspended using the appropriate accessories.

The cube shape means that this plastic luminaire is easily recognisable from four sides. Ideal for use where routes intersect, e.g. in large stores with aisles.

Control and monitoring via central 24 V low-power system. Planning certainty is provided by printed pictograms, determined on the basis of logic. The pictograms used correspond to DIN ISO 7010 (arrow to the right, left and down).







More information www.rp-group.com/en/item/WHXD519CC



## **TECHNICAL DATA**

| Luminaire type         | Exit sign                           |
|------------------------|-------------------------------------|
| Mounting               | Ceiling                             |
| Recognition distance   | 30 m                                |
| Pictograph             | Set                                 |
| Illuminant             | LED                                 |
| Housing material       | Plastic                             |
| Housing color          | white                               |
| Protection type (IP)   | IP65                                |
| Impact resistance (IK) | 4                                   |
| Certification          | CE, WEEE, D-Sign                    |
| Insulation class       | 3                                   |
| Supply                 | Centralised power supply systems    |
| Monitoring             | CoreCompact 24 (CC)                 |
| Bridging time          | CPS                                 |
| Battery                | /                                   |
| Operating mode         | Standby circuit / permanent circuit |
| Input voltageAC        | 24 V                                |
| Power max.             | 5,1 W                               |
| Power DS               | 5,1 W                               |



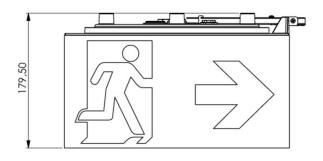


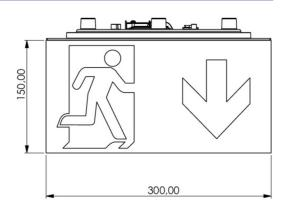
| Power BS                 | 0,4 W         |
|--------------------------|---------------|
| Ambient temperature DS   | -5 °C - 40 °C |
| Ambient temperature BS   | -5 °C - 40 °C |
| Depth                    | 300 mm        |
| Width                    | 300 mm        |
| Height                   | 179.5 mm      |
| Weight                   | 1.55          |
| Weight incl. packaging   | 1.78          |
| Connection cross-section | 2.5 mm²       |
| Switching input          | No            |
| Emergency light blocking | No            |
| Battery connection       | No            |
| Luminous flux mains      | 520 lm        |
| Luminous flux emergency  | 520 lm        |
| Customs tariff number    | 94056180      |
| EAN                      | 4260682157690 |

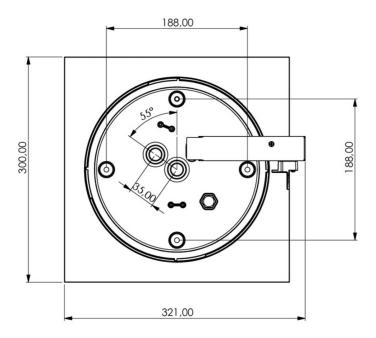




## **TECHNICAL DRAWING**







## ACCESSORY LIST

WKO-

DSA-Y4M - Wire suspension

DSA-Y4M-APA - Wire suspension

As of: 23.08.2024 - Subject to technical changes and errors.